# Makalu Expedition

**DURATION: 50 DAYS** 

### **Trip Facts**



**Group Size** 2-8 Persons



Trip Grade Challenging



**Accommodation** Hotel-Camping-Tea House





Max Height 8485 Metres



Start From Kathmanu



End At Kathamndu



Transportation Flight-Car- jeep



**Duration** 50 Days



Meals included Breakfast-Lunch-Dinner Days

#### Best season:

Spring

#### **Trip Overview**

Makalu Expedition is a challenging and demanding mountaineering endeavor located in Nepal's Mahalangur Himalayas near the border with Tibet. The mountain stands at an elevation of 8,485 meters (27,838 feet) above sea level and is known for its technical difficulty and harsh weather conditions. The first successful ascent was made by a French team led by Jean Franco in 1955. There are multiple routes to the summit of Mount Makalu, including the standard route via the Barun Valley, the West Pillar, and the North Ridge. Permits for climbing Mount Makalu require permits from the Nepalese government, and climbers must be part of a guided expedition. Challenges include altitude sickness, extreme cold, and the risk of avalanches. Mount Makalu is part of the Makalu Barun National Park and Conservation Area, which is home to a diverse range of wildlife and vegetation. Climbers must obtain permits from the Nepalese government and adhere to strict regulations to protect the environment. The Makalu Expedition is a challenging climb of the eight thousand peaks in Nepal, involving steep pitches and ridges. Located 20 kilometers from Mount Everest, it is the fifth-highest peak on Earth and the fourth-tallest mountain in Nepal. The West Route is the most dangerous route. The best time to climb is in the spring and autumn.

Mt. Makalu I Expedition (8463 m) is a top-tier expedition above 8000m in the Mahalangur Himalayas, located near Nepal's border with China. At an altitude of 8,463m, it stands as the fifth-highest mountain in the world. The region is known for its rich natural surroundings and magnificent mountains, including Mt. Makalu II, **Chamlang, Baruntse, Mera Peak,** Tu Tse, Saladin, Pethangtse, and Honku. The mountain is protected by Makalu Barun National Park and Conservation Area, covering 2330 sq km. The mountain's structure is a perfect pyramid with four sharp ridges, making it challenging for climbers. The ascent of the summit pyramid requires technical rock or ice climbing. Mount Adventure Holidays offers a package for Makalu I Expedition 8463m, including logistics, transportation, accommodation, and a professional mountain guide, at a reasonable price.

#### **Trip Itinerary**

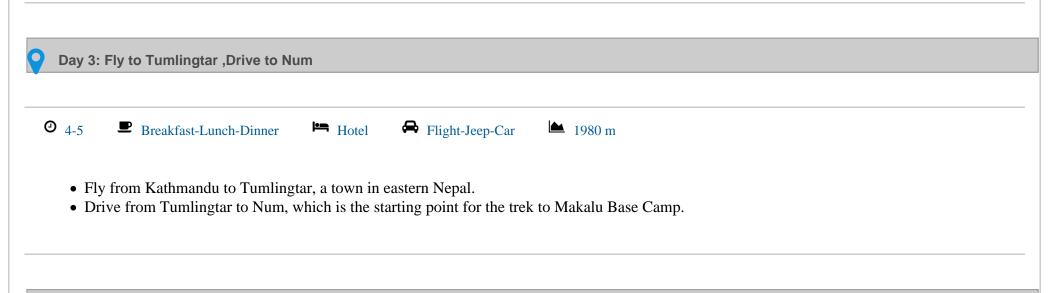


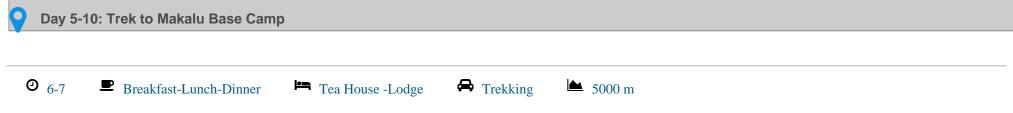
Day 1-2: Arrival in Kathmandu



A Makalu expedition is a challenging and high-altitude mountaineering adventure in the Himalayas. Makalu is the fifth-highest mountain in the world, standing at 8,485 meters (27,838 feet) above sea level. The itinerary for a Makalu expedition typically involves several weeks of acclimatization, base camp setup, and summit attempts. Here's a general outline of what a Makalu expedition itinerary might look like:

- Arrive in Kathmandu, Nepal.
- Complete expedition preparations, including obtaining permits, gear checks, and team meetings.





• Trek through the beautiful Arun Valley, passing through villages like Seduwa and Tashi Gaon.

- Acclimatize and gradually gain altitude during the trek.
- Reach Makalu Base Camp, which is at an elevation of around 5,000 meters (16,400 feet).

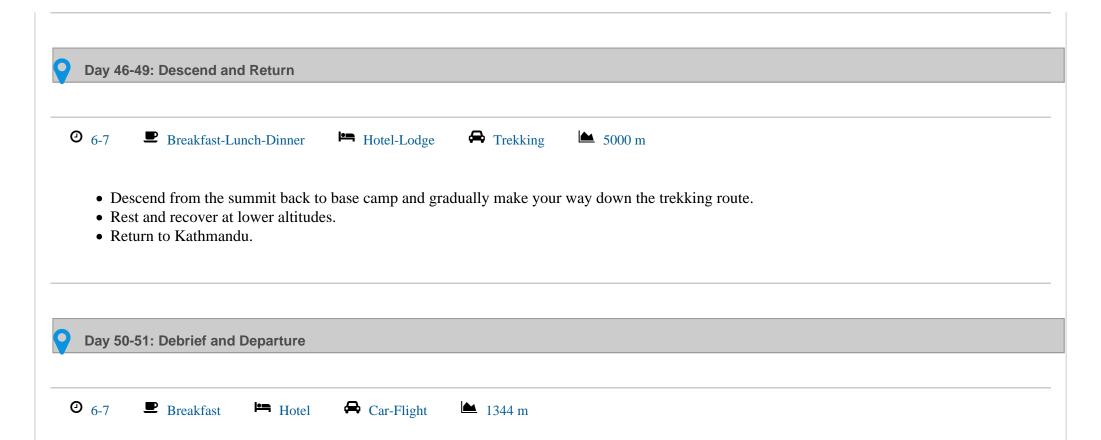




- Spend several weeks at Makalu Base Camp acclimatizing to the high altitude.
- Establish higher camps on the mountain, typically at Camp I (6,100 meters/20,013 feet) and Camp II (6,800 meters/22,309 feet).
- Make multiple rotations between base camp and higher camps to adapt to the altitude.
- Plan summit attempts based on weather conditions and team readiness.



- Depending on weather windows and the team's condition, make summit attempts.
- Push for the summit from the highest camp, often Camp II or Camp III.
- The climb from Camp III to the summit can be technically challenging and requires careful planning.
- Once successful, celebrate the summit and take in the breathtaking views.



- Debrief with the expedition team and celebrate the successful expedition.
- Depart from Kathmandu and head home.

Please note that this itinerary can vary depending on the expedition organizer, team experience, and weather conditions. Mountaineering in high-altitude environments like Makalu is extremely challenging and requires careful planning, experience, and a strong support team, including Sherpas and other experienced climbers.

#### **Cost Includes**

- Arrival and departure transfer services to Domestic flights as per itinerary.
- Assistance at the International Airport by Mount Adventure Holidays while arriving and departing in Kathmandu.
- ✓ 4 Nights of 5-star category hotel accommodation in Kathmandu on a B/B basis.
- Experienced and government-licensed high-altitude trekking and climbing guide during the trekking and climbing period.
- Schedule Flight Tickets for the Kathmandu-Lukla-Kathmandu sector for all climbing members, Sherpa guides, liaison officers, and kitchen staff.
- All trekking and mountaineering equipment like; kitchen tents, stores tents, dining tents, toilet tents, tables, chairs, and cooking utensils for advanced Base Camp and Camp Two.
- Common climbing equipment (necessary fixed and main rope, ice bars, ice screws, snow bar, etc)
- Services of cook and kitchen boy at Base Camp and cook at Camp 2
- ✓ 3 meals a day (Breakfasts, Lunch, and Dinners with tea/ coffee) in available tea house/hotel/lodge during the trekking
- ✓ 3 fresh meals a day (Breakfasts, Lunch, and Dinners) will be served at base camp, and camp two.
- ✓ All food and fuel for Base Camp and higher camps during the expedition for both members and crews.
- ✓ Per person 60kg baggage allowance during trekking-up carrying by porter or Yak to climbing Mt. Everest.
- ✓ Daily Weather Report Services from Seattle-based
- ✓ Trekking Permit (Everest National Park entry fee)
- ▼ TIMS card (Trekking Information Management System).
- Expedition Royalty and climbing permit of Nepal Government to climb Mt. Everest (8848M).
- ✓ Nepalese Government Royalty and Fees;
- ✓ One Experienced, Trained, Government Licensed, Everest Summitteers Climbing/expedition Guide (Sherpa) per client.
- ✓ All wages, equipment, medical, and accidental Insurance for all involved staff in trekking and expedition.
- ✓ Medical consultation services at the base camp with the HRA clinic at the base camp.
- ✓ Equipment allowances and wages for Climbing Sherpas, cooks, and kitchen boys.
- ✓ Equipment allowances and wages for Government Liaison Officer.
- ✓ First Aid medical kits for the Group and the staff.
- ✓ Satellite phone carrying by Guide for communication and available for members with the cost of US\$ 3 per minute call.
- ✓ Appropriate food for high altitude and all climbing crew at base camp and above as required.
- Required fixed and dynamic rope during the climbing period.
- ✓ The heater will be provided at the base camp for heating the dining room.



- Emergency Oxygen, mask, and regulator provided on requirement of guest with appropriate charge
- ✓ Each expedition member will have an individual tent available in the ABC.
- Solar panel for light and battery charger.
- ✓ All tents for camps 1, 2, 3, and 4 for members and staff.
- ✓ Icefall charges by Sagarmatha Pollution Control Committee.

#### **Cost Excludes**

- ★ Lunch and Dinner during your stay in Kathmandu (except for the farewell dinner)
- \* Any packed food/snacks, aerated drinks, energy drinks, mineral water, alcohol, cigarettes, chocolates, and nutria bars during the trekking.
- ★ Items of a personal nature, Laundry Expenses, Tips.
- Any extra expenses arising out of various/unforeseen situations like natural calamities, landslides, political disturbances, strikes, changes in Government regulations, etc.

ADVENTURE HOLIDAYS

- **Extra transportation is then displayed in the itinerary program.**
- Any additional staff other than specified.
- Rescue, Repatriation, Medicines, Medical Tests, and Hospitalization expenses.
- \* Medical Insurance and emergency rescue evacuation if required.
- **X** Travel Insurance and helicopter rescue.
- \* Wallie-talkies & Filming permit (if the special camera or walkie-talkies).
- **★** Personal climbing gear;
- Expenses incurred towards usage of landlines, mobiles, walkie-talkies or satellite phones And Internet expenses
- ★ Clothing, Packing Items or Bags, Personal Medical Kit, Camera/Video Fees, or Trekking Gears
- **★** Nepal custom duty for import of expedition goods.
- x Summit bonus for climbing Sherpa Guides as per Mountaineering Association rules. Minimum US\$ 1000.00 per climbing Sherpa guide.
- \* Tips and gifts for base camp and high-altitude trekking and climbing staff are mandatory.
- **x** Airfare of international flights.
- ➤ Nepal entry visa fee (Visa issuance on arrival in Kathmandu)

- \* Any extra services products offers or activities that are not mentioned in the itinerary.
- \* Any other item not included in the cost includes the section

## Trip Map

